

2014-2015 Diverse Learning Environments Survey Factor Report

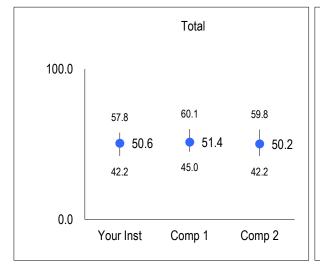
Critical Consciousness and Action

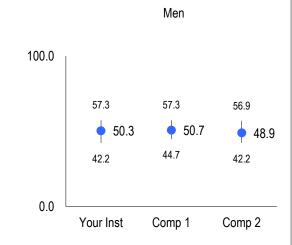
Full-time Respondents

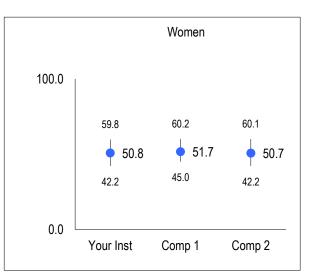
Critical Consciousness and Action is a unified measure of how often students critically examine and challenge their own and others' biases.

		Total			Men			Women	
Point Loma Nazarene University	Your Inst	Comp 1	Comp 2	Your Inst	Comp 1	Comp 2	Your Inst	Comp 1	Comp 2
Total (n)	700	2,288	12,844	252	652	3,783	448	1,636	9,061
Mean	50.6	51.4	50.2	50.3	50.7	48.9	50.8	51.7	50.7
Standard deviation	9.15	9.22	9.95	9.17	9.12	9.99	9.14	9.24	9.89
Significance	-	*		-		*	-		
Effect size	-	-0.08	0.05	-	-0.04	0.14	-	-0.10	0.01
25th percentile	42.2	45.0	42.2	42.2	44.7	42.2	42.2	45.0	42.2
75th percentile	57.8	60.1	59.8	57.3	57.3	56.9	59.8	60.2	60.1

Note: Significance * p<.05, ** p<.01, *** p<.001







Survey items and factor loadings:

How often in the past year did you:

*	Make an	effort to	educate	others	about	social issues	

* Critically evaluated your own position on an issue

* Recognize the biases that affect your own thinking Cronbach's $\alpha = 0.814$

0.742 0.724 0.693

- * Challenge others on issues of discrimination
- * Feel challenged to think more broadly about an issue

 $\ensuremath{^{\star}}$ Make an effort to get to know people from diverse backgrounds

0.644 0.595

0.513